Fusion Trees

Part One

Outline for Today

Word-Level Parallelism

Harnessing the intrinsic parallelism inside the processor.

Word-Parallel Operations

 Comparing, tiling, and ranking numbers; adding and packing bits.

• The Sardine Tree

• Unconditionally beating a BST for very small integers.

• Most-Significant Bits

Finding the most significant bit in O(1) time/space.

Working With Integers

Working with Integers

- Many practical problems involve working specifically with integer values.
 - *CPU Scheduling:* Each thread has some associated integer priority, and we need to maintain those priorities in sorted order.
 - *Network Routing:* Each computer has an associated IP address, and we need to figure out which connections are active.
 - *ID Management:* We need to store social security numbers, zip codes, phone numbers, credit card numbers, etc. and perform basic lookups and range searches on them.
- We've seen many general-purpose data structures for keeping things in order and looking things up.
- *Question:* Can we improve those data structures if we know in advance that we're working with integer data?

Working with Integers

- Integers are interesting objects to work with:
 - Their values can directly be used as indices in lookup tables.
 - They can be treated as strings of bits, so we can use techniques from string processing.
 - They fit into machine words, so we can process the bits in parallel with individual word operations.
- The data structures we'll explore over the next two lectures will give you a sense of what sorts of techniques are possible with integer data.

Our Machine Model

- We will assume we're working on a machine where memory is segmented into w-bit words.
- We'll assume that the C integer operators work in constant time, and will not assume we have access to operators beyond them.

• Why these operations? Because they're standard across most machines. There's a bunch of papers exploring what a "reasonable" set of operations should look like, but we won't explore them here.

Some Runtime Analyses

• What are the big-O runtimes of these two pieces of code?

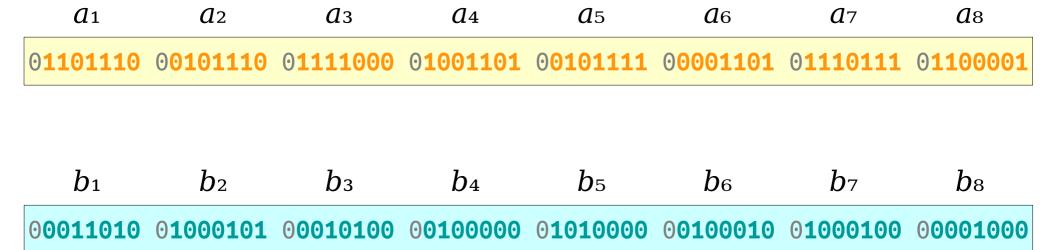
```
int squigglebah(unsigned int value) {
    int result = 0;
    for (int i = 0; i < sizeof(unsigned int) * 8; i++) {</pre>
        result += value & 1;
        value >>= 1;
    return result;
void humblegwah(vector<unsigned int>& v) {
    while (true) {
        for (unsigned int& i: v) {
            if (i == 0) return;
            else i >>= 1;
                                            Answer at
                                    https://pollev.com/cs166spr23
```

A Key Technique: Word-Level Parallelism

- On a standard computer, arithmetic and logical operations on a machine word take time O(1).
- We can perform certain classes of operations (addition, shifts, etc.) on $\Theta(w)$ bits in time O(1).
 - Think of this as a weak form of parallel computation, where we can work over multiple bits in parallel with a limited set of operations.
- With some creativity, we can harness these primitives to build operations that run in time O(1) but work on $\omega(1)$ objects.
- Let's see a quick example...

a_1	a_2	аз	a_4	a 5	a 6	a 7	a 8
1101110	0101110	1111000	1001101	0101111	0001101	1110111	1100001
b_1	b_2	bз	b_4	$m{b}$ 5	b6	b_7	b_8
0011010	1000101	0010100	0100000	1010000	0100010	1000100	0001000

<i>U</i> 1	u_2	u_3	a_4	a_5	a_6	a_7	U 8
1101110	0101110	1111000	1001101	0101111	0001101	1110111	1100001
b_1	b_2	$m{b}$ з	b_4	b 5	b_6	b_7	b_8
<i>D</i> 1	D2	<i>D</i> 3	<i>D</i> 4	D 5	Dб	D7	<i>D</i> 8
0011010	1000101	0010100	0100000	1010000	0100010	1000100	0001000



We've performed eight logical additions with a single add instruction!

The Landscape

• Preprocessing/runtime tradeoffs:

"Yes, we have to do a lot of work, but it's a one-time cost and everything is cheaper after that."

Randomization:

"We might have to do a lot of work, but it's unlikely that we'll do so."

• Amortization:

"Yes, we have to do a lot of work every once and a while, but only after a period of doing very little."

Word-level parallelism:

"We have to do a lot of work, but we don't have to perform many operations to do it."

Sardine Trees

These actually aren't called sardine trees.

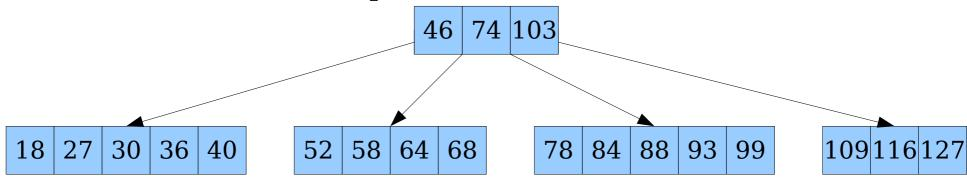
I couldn't find a name for them anywhere and thought that this title was appropriate. Let me know if there's a more proper name to associate with them!

The Setup

- Let w denote the machine word size.
- Imagine you want to store a collection of s-bit integers, where s is small compared to w.
 - For example, storing 7- bit integers on a 64-bit machine would have s=7 and w=64.
- Can we build an ordered dictionary that takes advantage of the small key size?

A Refresher: B-Trees

- A **B-tree** is a multiway tree with a tunable parameter b called the **order** of the tree.
- Each nodes stores $\Theta(b)$ keys. The height of the tree is $\Theta(\log_b n)$.
- Most operations (*lookup*, *insert*, *delete*, *successor*,
 predecessor, etc.) perform a top-down search of the tree,
 doing some amount of work per node.
- Runtime of each operation is $O(f(b) \log_b n)$, where f(b) is the amount of work done per node.



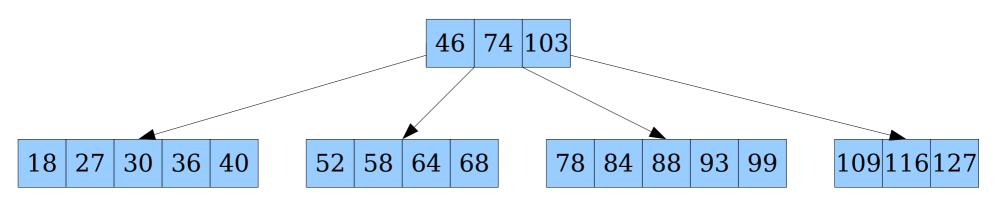
••• ••• •••

B-Tree Traversals

- Most B-tree operations work by choosing some subtree to descend into, then descending there.
- *Claim:* The subtree we want is given by the number of keys in the current node less than or equal to the query key k. This quantity is the rank of k.
- For example, in the top node of the B-tree shown below:

$$rank(40) = 0$$
 $rank(74) = 2$ $rank(107) = 3$

• *Question:* How quickly can we determine the rank of a key in a B-tree node?



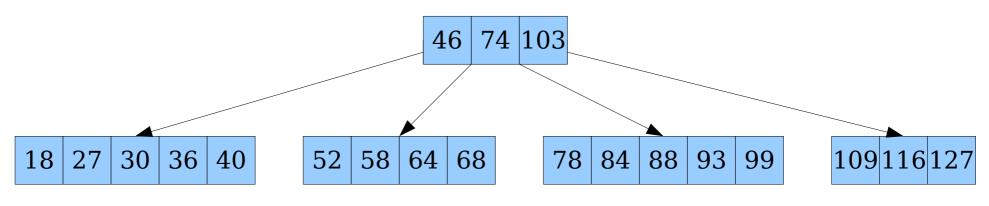
•••

B-Tree Traversals

- We can determine rank(k) with a linear search in each B-tree node for a total lookup cost of $O(b \cdot \log_b n)$.
- We can determine rank(k) with a binary search in each B-tree node for a total lookup cost of

$$O(\log_b n \cdot \log b) = O(\log n).$$

• *Claim:* If we can fit all the keys in a node into O(1) machine words, we can determine rank(k) in time O(1) for total lookup cost of $O(\log_k n)$.

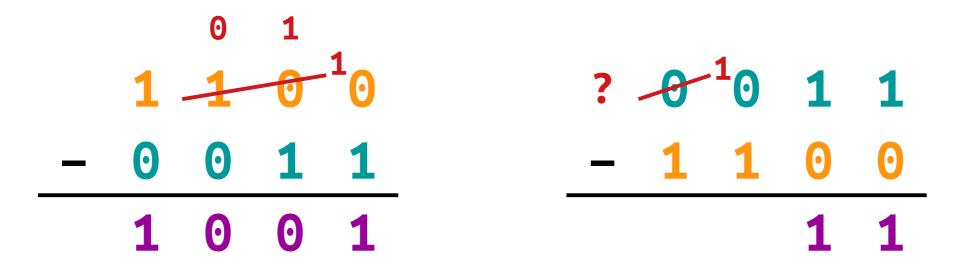


•••

How is this possible?

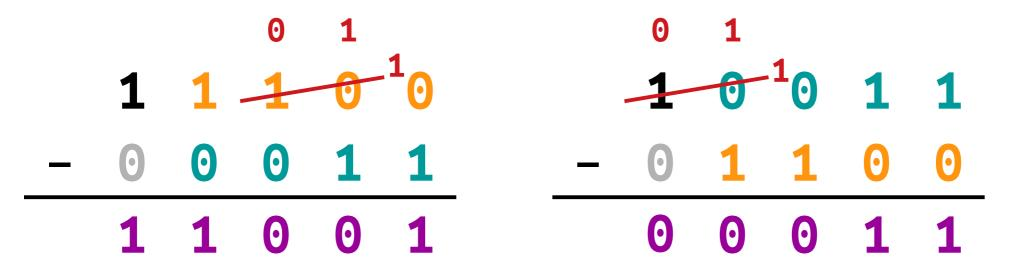
Warmup: Comparing Two Values

- Imagine we have two *s*-bit integers x and y and want to determine whether $x \ge y$.
- How might we do this?



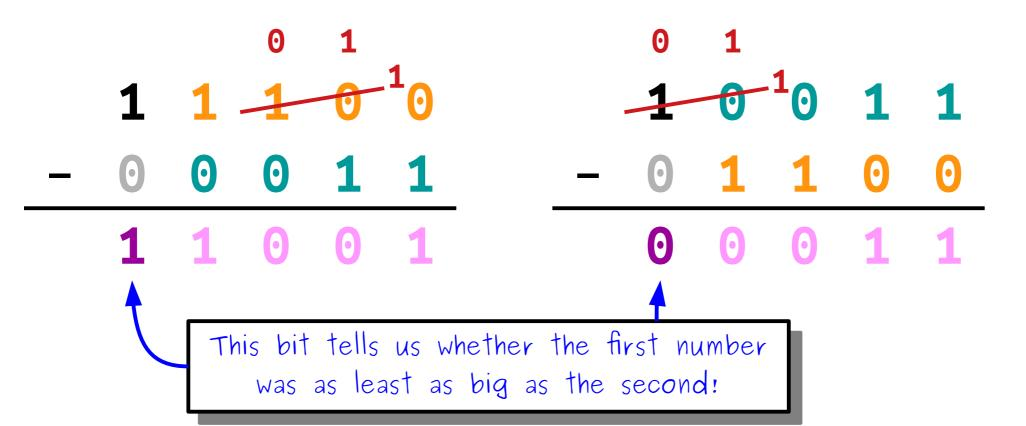
Warmup: Comparing Two Values

- Imagine we have two *s*-bit integers x and y and want to determine whether $x \ge y$.
- How might we do this?



Warmup: Comparing Two Values

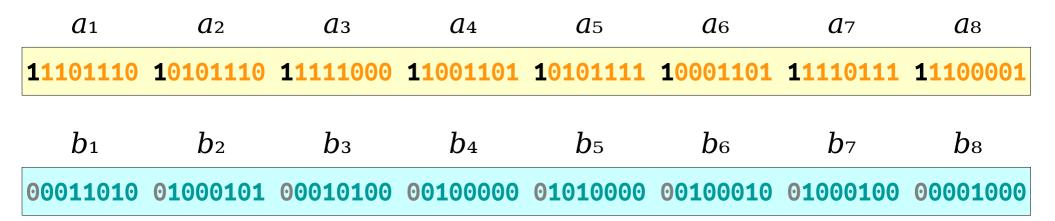
- Imagine we have two *s*-bit integers x and y and want to determine whether $x \ge y$.
- How might we do this?



- This technique can be extended to work on multiple values in parallel.
- For example, here's how we'd compare eight pairs of 7-bit numbers by doing a single 64-bit subtraction:

<i>a</i> 1	a_2	аз	a_4	a 5	a 6	a 7	a 8
1101110	0101110	1111000	1001101	0101111	0001101	1110111	1100001
b_1	b_2	bз	b_4	$m{b}$ 5	b_6	$oldsymbol{b}_{7}$	b_8

- This technique can be extended to work on multiple values in parallel.
- For example, here's how we'd compare eight pairs of 7-bit numbers by doing a single 64-bit subtraction:



- This technique can be extended to work on multiple values in parallel.
- For example, here's how we'd compare eight pairs of 7-bit numbers by doing a single 64-bit subtraction:

- This technique can be extended to work on multiple values in parallel.
- For example, here's how we'd compare eight pairs of 7-bit numbers by doing a single 64-bit subtraction:

- This technique can be extended to work on multiple values in parallel.
- For example, here's how we'd compare eight pairs of 7-bit numbers by doing a single 64-bit subtraction:

This technique is used in practice, including the glibc version of strlen. Thanks to former CS166 student Jane Lange for pointing this out!

Fundamental Primitive: Parallel Compare

Input: Two machine words. The first holds an array $x_1, ..., x_n$ with one bit of space between each number. The second holds an array $y_1, ..., y_n$ with one bit of space between each number.

Output: A machine word with the result of $x_i \ge y_i$ encoded as a bit in the blank spaces between the numbers in the input array.

Procedure:

- 1. Use a bitwise OR to place 1s between the x_i 's.
- 2. Use a bitwise AND to place 0s between the y_i 's.
- 3. Compute X Y. The bit preceding $x_i y_i$ is 1 if $x_i \ge y_i$ and 0 otherwise.

Back to B-Trees

- *Recall:* The whole reason we're interested in making these comparisons is so that we can find how many keys in a B-tree node are less than or equal to a query key *k*.
- *Idea*: Store the (*s*-bit) keys in the B-tree node in a single (*w*-bit) machine word, with zeros interspersed:

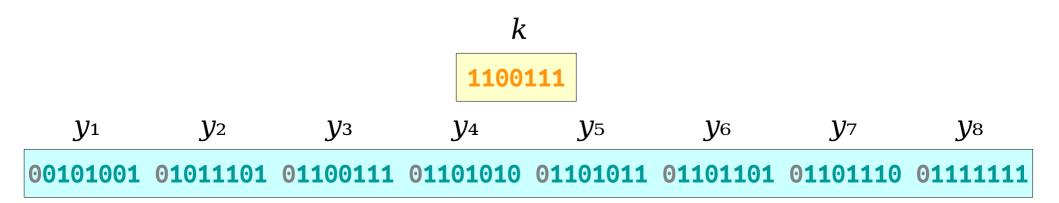
<i>y</i> 1	y_2	y 3	y_4	y 5	y 6	\mathcal{Y} 7	y 8
41	93	103	106	107	109	110	127

Back to B-Trees

- *Recall:* The whole reason we're interested in making these comparisons is so that we can find how many keys in a B-tree node are less than or equal to a query key *k*.
- *Idea*: Store the (*s*-bit) keys in the B-tree node in a single (*w*-bit) machine word, with zeros interspersed:

 y_1 y_2 y_3 y_4 y_5 y_6 y_7 y_8 00101001 01011101 01100111 01101010 01101101 011011101 01111111

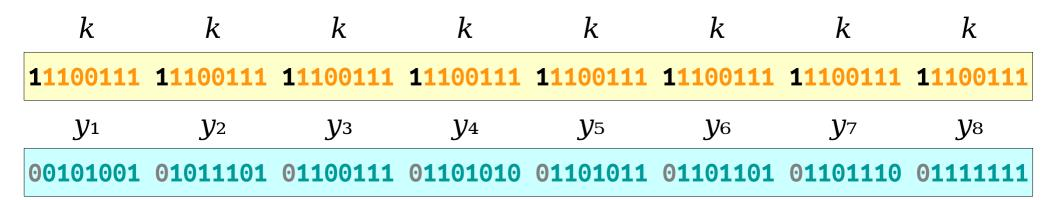
• To perform a lookup for the key k, form a number by replicating k multiple times with 1s interspersed.



• To perform a lookup for the key k, form a number by replicating k multiple times with 1s interspersed.

k	k	k	k	\boldsymbol{k}	\boldsymbol{k}	k	k
1100111	1100111	1100111	1100111	1100111	1100111	1100111	1100111
<i>y</i> ₁	<i>y</i> 2	<i>y</i> 3	y_4	y 5	y 6	y 7	y 8
00101001	01011101	01100111	01101010	01101011	01101101	01101110	01111111

- To perform a lookup for the key k, form a number by replicating k multiple times with 1s interspersed.
- Subtract the B-tree key number from it to do a parallel comparison.



- To perform a lookup for the key k, form a number by replicating k multiple times with 1s interspersed.
- Subtract the B-tree key number from it to do a parallel comparison.

How do we do this?

- To perform a lookup for the key k, form a number by replicating k multiple times with 1s interspersed.
- Subtract the B-tree key number from it to do a parallel comparison.
- Count up how many of the sentinel bits in the resulting number are equal to 1. This is the number of keys in the node less than or equal to k.

Or this?

Rank: 3

- Suppose you have a one-digit number m.
- You want to form this base-10 number:

mmm

- Is there a nice series of arithmetical operations that will produce this?
- **Answer:** Compute $m \times 111$.
- Why does this work?

```
m \times 111 = m \times 100 + m \times 10 + m \times 1
= m00 + 0m0 + 00m
= mmm.
```

- Suppose you have a one-digit number m.
- You want to form this base-10 number:

mmm

- Is there a nice series of arithmetical operations that will produce this?
- **Answer:** Compute $m \times 111$.
- Why does this work?

```
m \times 111 = m \ll 2 + m \ll 1 + m \ll 0
= m00 + 0m0 + 00m
= mmm.
```

- Suppose you have a two-digit number mn.
- You want to form this base-10 number:

mnmnmn

- Is there a nice series of arithmetical operations that will produce this?
- **Answer:** Compute $mn \times 10,101$.
- Why does this work?

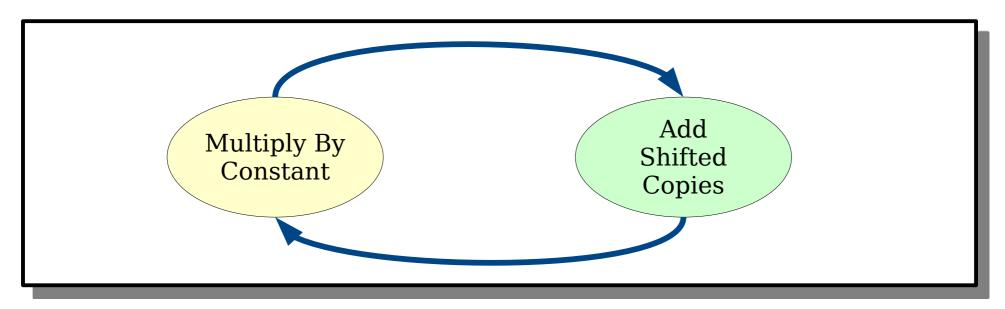
```
mn \times 10,101 = mn \times 10,000 + mn \times 100 + mn \times 1
= mn0000 + 00mn00 + 0000mn
= mnmnmn.
```

- Suppose you have a two-digit number mn.
- You want to form this base-10 number:

mnmnmn

- Is there a nice series of arithmetical operations that will produce this?
- **Answer:** Compute $mn \times 10,101$.
- Why does this work?

```
mn \times 10,101 = mn \ll 4 + mn \ll 2 + mn \ll 0
= mn0000 + 00mn00 + 0000mn
= mnmnmn.
```



- **Answer:** Compute $mn \times 10,101$.
- Why does this work?

```
mn \times 10,101 = mn \ll 4 + mn \ll 2 + mn \ll 0
= mn00000 + 00mn000 + 0000mn
= mnmnmn.
```

- Suppose you have a three-digit number mnp.
- You want to form this base-10 number:

mnp000mnp0mnp

- Is there a nice series of arithmetical operations that will produce this?
- Answer: Compute mnp × /* something */.

mnp000mnp0mnp

- $= mnp \ll 10 + mnp \ll 4 + mnp \ll 0$
- $= mnp \times 10^{10} + mnp \times 10^{4} + mnp \times 10^{0}$
- $= mnp \times 10,000,010,001$

- Suppose you have a three-digit number mnp.
- You want to form this base-10 number:

mnp000mnp0mnp

- Is there a nice series of arithmetical operations that will produce this?
- **Answer:** Compute $mnp \times 10,000,010,001$.

mnp000mnp0mnp

- $= mnp \ll 10 + mnp \ll 4 + mnp \ll 0$
- $= mnp \times 10^{10} + mnp \times 10^{4} + mnp \times 10^{0}$
- $= mnp \times 10,000,010,001$

```
const uint64_t kMultiplier = 0b10000000100000000...100000001;
uint64_t tiledK = k * kMultiplier;
```

```
const uint64_t kMultiplier = 0b10000000100000000...100000001;
uint64_t tiledK = k * kMultiplier;
```

k	\boldsymbol{k}	k	k	k	k	k	k
1100111	1100111	1100111	1100111	1100111	1100111	1100111	1100111
<i>y</i> ₁	<i>y</i> 2	у з	<i>y</i> 4	y 5	y 6	y 7	<i>y</i> 8
00101001	01011101	01100111	01101010	01101011	01101101	01101110	01111111

Fundamental Primitive: **Parallel Tile**

Input: A number *k* much smaller than a machine word.

Output: A machine word holding multiple tiled copies of k, spread out with gaps between each copy.

Procedure:

- 1. Form a number M with a 1 bit at the end of each location to tile k.
- 2. Compute $M \times k$.

```
const uint64_t kMultiplier = 0b10000000100000000...100000001;
uint64_t tiledK = k * kMultiplier;
```

k	\boldsymbol{k}	k	k	k	k	k	k
1100111	1100111	1100111	1100111	1100111	1100111	1100111	1100111
<i>y</i> ₁	<i>y</i> 2	у з	<i>y</i> 4	y 5	y 6	y 7	<i>y</i> 8
00101001	01011101	01100111	01101010	01101011	01101101	01101110	01111111

```
const uint64_t kMultiplier = 0b10000000100000000...100000001;
const uint64_t kOnesMask = 0b1000000010000000...0100000000;
uint64_t tiledK = k * kMultiplier;
```

k	k	k	k	k	k	k	\boldsymbol{k}
1100111	1100111	1100111	1100111	1100111	1100111	1100111	1100111
y ₁	<i>y</i> 2	у з	<i>y</i> 4	y 5	y 6	y 7	<i>y</i> 8
00101001	01011101	01100111	01101010	01101011	01101101	01101110	01111111

```
const uint64_t kMultiplier = 0b10000000100000000...100000001;
const uint64_t kOnesMask = 0b1000000010000000...0100000000;
uint64_t tiledK = (k * kMultiplier) | kOnesMask;
```

```
const uint64_t kMultiplier = 0b10000000100000000...100000001;
const uint64_t kOnesMask = 0b1000000010000000...0100000000;
uint64_t tiledK = (k * kMultiplier) | kOnesMask;
```

```
const uint64_t kMultiplier = 0b10000000100000000...100000001;
const uint64_t kOnesMask = 0b1000000010000000...0100000000;

uint64_t tiledK = (k * kMultiplier) | kOnesMask;
uint64_t comparison = tiledK - packedKeys;
```

```
const uint64_t kMultiplier = 0b10000000100000000...100000001;
const uint64_t kOnesMask = 0b1000000010000000...0100000000;

uint64_t tiledK = (k * kMultiplier) | kOnesMask;
uint64_t comparison = (tiledK - packedKeys) & kOnesMask;
```

How do we count how many of these bits are set?

Summing Up Flags

- After performing our subtraction, we're left with a number like this one, where the highlighted bits are "interesting" to us.
- *Goal*: Add up these "interesting" values using at most O(1) total operations on words.

a0000000 b0000000 c0000000 d0000000

An Initial Idea

- To sum up the flags, we could extract each bit individually and add the result.
- **The catch:** This takes time $\Theta(r)$, where r is the number of times we tiled our value.
- Can we do better?

a0000000 b0000000 c0000000 d0000000

• Given this number:

```
a0000000 b0000000 c0000000 d0000000 we want to compute a + b + c + d.
```

- We can't efficiently isolate a, b, c, and d.
- *Claim:* We don't have to!

```
d
c
b
```

Given this number:

```
a0000000 b0000000 c0000000 d0000000 we want to compute \mathbf{a} + \mathbf{b} + \mathbf{c} + \mathbf{d}.
```

- We can't efficiently isolate a, b, c, and d.
- Claim: We don't have to!

d

C

b

Given this number:

```
a0000000 b0000000 c0000000 d0000000 we want to compute \mathbf{a} + \mathbf{b} + \mathbf{c} + \mathbf{d}.
```

- We can't efficiently isolate a, b, c, and d.
- Claim: We don't have to!

d

C

b

a0000000 b0000000 c0000000 d0000000

Given this number:

```
a0000000 b0000000 c0000000 d0000000 we want to compute \mathbf{a} + \mathbf{b} + \mathbf{c} + \mathbf{d}.
```

- We can't efficiently isolate a, b, c, and d.
- Claim: We don't have to!

d

C

a0000000 b0000000 c0000000 d0000000 00000000

a0000000 b0000000 c000000 d0000000

Given this number:

a0000000 b0000000 c0000000 d0000000 we want to compute $\mathbf{a} + \mathbf{b} + \mathbf{c} + \mathbf{d}$.

- We can't efficiently isolate a, b, c, and d.
- Claim: We don't have to!

d

Given this number:

a0000000 b0000000 c0000000 d0000000 we want to compute $\mathbf{a} + \mathbf{b} + \mathbf{c} + \mathbf{d}$.

- We can't efficiently isolate a, b, c, and d.
- Claim: We don't have to!

Given this number:

```
a0000000 b0000000 c0000000 d0000000 we want to compute \mathbf{a} + \mathbf{b} + \mathbf{c} + \mathbf{d}.
```

- We can't efficiently isolate a, b, c, and d.
- Claim: We don't have to!

Given this number:

```
a0000000 b0000000 c0000000 d0000000
```

we want to compute a + b + c + d.

- We can't efficiently isolate a, b, c, and d.
- Claim: We don't have to!

a0000000 b0000000 c0000000 d000000 a0000000 b000000 b000000

This is a series of shifts and adds. It's equivalent to multiplying our original number by some well-chosen spreader!

+

a0000000 b0000000 c0000000 d0000000

Fundamental Primitive: Parallel Add

Input: A machine word with "interesting" bits spaced evenly across the word.

Output: The sum of those "interesting" bits.

Procedure:

- 1. Perform a *parallel tile* with an appropriate multiplier to place all leading bits on top of one another.
- 2. Use a bitmask and bitshift to isolate those bits.

```
const uint64_t kMultiplier = 0b10000000100000000...100000001;
const uint64_t kOnesMask = 0b1000000010000000...0100000000;

uint64_t tiledK = (k * kMultiplier) | kOnesMask;
uint64_t comparison = (tiledK - packedKeys) & kOnesMask;
```

```
const uint64_t kMultiplier = 0b1000000010000000...100000001;
const uint64_t kOnesMask = 0b100000010000000...0100000000;
uint64_t tiledK = (k * kMultiplier) | kOnesMask;
uint64_t comparison = (tiledK - packedKeys) & kOnesMask;
const uint64_t kStacker = 0b1000001000001...10000001;
uint64_t rank = comparison * kStacker;
```

```
const uint64 t kMultiplier = 0b10000000100000000...100000001;
const uint64 t kOnesMask = 0b10000000100000000...0100000000;
uint64_t tiledK = (k * kMultiplier) | kOnesMask;
uint64 t comparison = (tiledK - packedKeys) & kOnesMask;
const uint64 t kStacker = 0b1000001000001...1000001;
uint64 t rank = comparison * kStacker;
       a0000000 b0000000 c0000000 d0000000 00000000
                             a0000000 b0000000 c0000000 d0000000
```

```
const uint64 t kMultiplier = 0b10000000100000000...100000001;
const uint64 t kOnesMask = 0b10000000100000000...0100000000;
uint64 t tiledK = (k * kMultiplier) | kOnesMask;
uint64 t comparison = (tiledK - packedKeys) & kOnesMask;
const uint64 t kStacker = 0b1000001000001...1000001;
uint64_t rank = comparison * kStacker;
       a0000000 b0000000 c0000000 d0000000 00000000
                             a0000000 b0000000 c0000000 d0000000
   +
```

???????? ??????? ??????Su m??????? ???????? ????????

```
const uint64 t kMultiplier = 0b10000000100000000...100000001;
const uint64 t kOnesMask = 0b10000000100000000...0100000000;
uint64 t tiledK = (k * kMultiplier) | kOnesMask;
uint64 t comparison = (tiledK - packedKeys) & kOnesMask;
const uint64 t kStacker = 0b1000001000001...1000001;
const uint8 t kShift = 31;
uint64_t rank = comparison * kStacker;
       a0000000 b0000000 c0000000 d0000000 00000000
                              20000000 b0000000 c0000000 d0000000
   +
       ???????? ??????? ??????Su m??????? ???????? ????????
```

```
const uint64 t kMultiplier = 0b10000000100000000...100000001;
const uint64 t kOnesMask = 0b10000000100000000...0100000000;
uint64_t tiledK = (k * kMultiplier) | kOnesMask;
uint64 t comparison = (tiledK - packedKeys) & kOnesMask;
const uint64 t kStacker = 0b1000001000001...1000001;
const uint8 t kShift = 31;
uint64 t rank = (comparison * kStacker) >> kShift;
       a0000000 b0000000 c0000000 d0000000 00000000
                              20000000 b0000000 c0000000 d0000000
   +
```

```
const uint64 t kMultiplier = 0b10000000100000000...100000001;
const uint64 t kOnesMask = 0b10000000100000000...0100000000;
uint64 t tiledK = (k * kMultiplier) | kOnesMask;
uint64 t comparison = (tiledK - packedKeys) & kOnesMask;
const uint64 t kStacker = 0b1000001000001...1000001;
const uint8 t kShift = 31;
const uint64 t kMask = 0b111;
uint64 t rank = (comparison * kStacker) >> kShift;
      a0000000 b0000000 c0000000 d0000000 00000000
                           20000000 b0000000 c0000000 d0000000
   +
```

```
const uint64 t kMultiplier = 0b10000000100000000...100000001;
const uint64 t kOnesMask = 0b10000000100000000...0100000000;
uint64_t tiledK = (k * kMultiplier) | kOnesMask;
uint64 t comparison = (tiledK - packedKeys) & kOnesMask;
const uint64 t kStacker = 0b1000001000001...1000001;
const uint8 t kShift = 31;
const uint64 t kMask = 0b111;
uint64 t rank = ((comparison * kStacker) >> kShift) & kMask;
       a0000000 b0000000 c0000000 d0000000 00000000
                              20000000 b0000000 c0000000 d0000000
```

Fundamental Primitive: **Parallel Rank**

Input: An array of integers packed into a machine word with one bit of space between integers, and a key k.

Output: How many elements of the array are less than or equal to k.

Procedure:

- 1. Perform a *parallel tile* to create *n* copies of the key *k*, prefixed by 1's.
- 2. Perform a *parallel compare* of the key k against values $x_1, ..., x_n$.
- 3. Perform a *parallel add* to sum those values into some total *t*.
 - 4. Return t.

The Sardine Tree

- Let *w* be the word size and *s* be some (much) smaller number of bits.
- A *sardine tree* is a B-tree of order $\Theta({}^{w}/_{s})$ where the keys in a node are packed into a single machine word.
 - Get it? The keys are "packed" tightly into a machine word! I'm funny.
- Each node is annotated with several values (the masks and multipliers from the preceding slide), which are updated in time O(1) whenever a key is added or removed.
- Supports all ordered dictionary operations in time

$$O(\log_b n) = O(\log_{w/s} n).$$

The Scorecard

- Here's the performance breakdown for the sardine tree.
- Notice that the runtime performance is *strictly* better than that of a BST!
- Notice that the space usage, as measured in words, is sublinear, since each node stores multiple keys!

The Sardine Tree

- **lookup**: $O(\log_{w/s} n)$
- insert: $O(\log_{w/s} n)$
- **delete**: $O(\log_{w/s} n)$
- max: $O(\log_{w/s} n)$
- **succ**: $O(\log_{w/s} n)$
- Space: $\Theta(n \cdot s/w)$ words

What's Next

- *Question:* Can we get performance along these lines even if the keys fill full machine words?
- The strategy used in the sardine tree on its own won't get us there – but many of those same techniques will!
- We'll see how to do this next time. In the meantime, let's see some other cool tricks we can do with word-level parallelism.

Mystery Structure?

- **lookup**: $O(\log_w n)$
- insert: $O(\log_w n)$
- **delete**: $O(\log_w n)$
- max: $O(\log_w n)$
- **succ**: $O(\log_w n)$
- Space: $\Theta(n)$

Word-Level Parallelism Tricks #2: *Most-Significant Bits*

- The *most-significant bit* function, denoted msb(n), outputs the index of the highest 1 bit set in the binary representation of number n.
- Some examples:

```
msb(0110) = 2 \quad msb(010100) = 4 \quad msb(1111) = 3
```

- Note that msb(0) is undefined.
- Mathematically, msb(n) is the largest value of k such that $2^k \le n$. (Do you see why?)

- Although we didn't have this name earlier in the quarter, you've seen a place where we needed to efficiently compute msb(n).
- Do you remember where?
- *Answer*: In the sparse table RMQ structure, where computing RMQ(i, j) requires computing the largest number k where $2^k \le j i + 1$.
- That's exactly the value of msb(j-i+1)!

- On many architectures, there's a single assembly instruction that computes msb(n).
 - on x86, it's BSR (bit scan reverse).
- On others, nothing like this exists.
 - Older versions of MIPS, for example.
- Question: How would we compute msb(n)
 assuming we only have access to the regular C
 operators?

Computing msb

- In Problem Set 1, you (probably) computed msb(n) by building a lookup table mapping each value of n to msb(n).
- *The Good:* This takes time O(1) to evaluate.
- *The Bad:* The preprocessing time, and space usage, is $\Theta(U)$, where U is the maximum value we'll be querying for.
- The Ugly: In the worst case $U = 2^w$.
- Can we do better?

- Can you compute most-significant digits
 - ... in time O(w) using O(1) space?
 - ... in time $O(\log w)$ using O(1) space?
 - ... in time O(1) using O(1) space?
- Remember that the word size w is not a constant and that we can only use C-style operations.

Answer at

https://pollev.com/cs166spr23

Can you compute most-significant digits

- ... in time O(w) using O(1) space?
 - ... in time $O(\log w)$ using O(1) space?
 - ... in time O(1) using O(1) space?

Remember that the word size *w* is not a constant and that we can only use C-style operations.

• There's a simple O(w)-time algorithm for computing msb(n) that just checks all the bits until a 1 is found:

```
for (uint8_t bit = 64; bit > 0; bit--) {
    if (n & (uint64_t(1) << (bit - 1))) {
        return bit;
    }
}
flailAndPanic();</pre>
```

Can we do better?

Computing msb

- We can improve this runtime to O(log w) by using a binary search:
 - Check if any bits in the upper half of the bits of *n* are set.
 - If so, recursively explore the upper half of *n*.
 - If not, recursively explore the lower half of *n*.
- We can test whether any bit in a range is set by ANDing with a mask of 1s and seeing if the result is nonzero:

Can we do better?

Claim: For any machine word size w, there is an algorithm that uses O(1) machine operations and O(1) space – independently of w – and computes msb(n).

This is not obvious!

How is this possible?

Not Starting from Scratch

- We're not going into this problem blind. We've seen a bunch of useful techniques so far:
 - *Parallel compare:* We can compare a bunch of small numbers in parallel in O(1) machine word operations.
 - *Parallel tile:* We can take a small number and "tile" it multiple times in O(1) machine word operations.
 - **Parallel add:** If we have a bunch of "flag" bits spread out evenly, we can add them all up in O(1) machine word operations.
 - *Parallel rank:* We can find the rank of a small number in an array of small numbers in O(1) machine word operations.
- This is an impressive array of techniques. Let's see if we can reuse or adapt them.

Not Starting from Scratch

- We're not going into this problem blind. We've seen a bunch of useful techniques so far:
 - *Parallel compare:* We can compare a bunch of small numbers in parallel in O(1) machine word operations.
 - *Parallel tile:* We can take a small number and "tile" it multiple times in O(1) machine word operations.
 - *Parallel add:* If we have a bunch of "flag" bits spread out evenly, we can add them all up in O(1) machine word operations.
 - *Parallel rank:* We can find the rank of a small number in an array of small numbers in O(1) machine word operations.
- This is an impressive array of techniques. Let's see if we can reuse or adapt them.

MSBs as Ranks

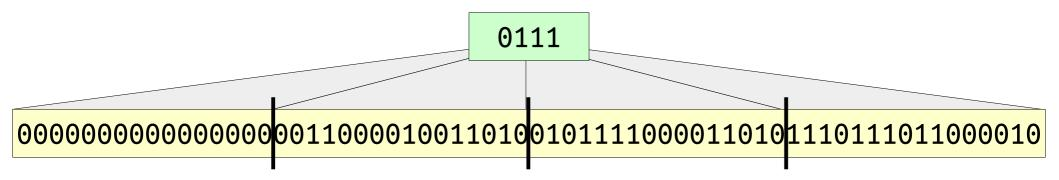
- **Recall:** msb(n) is the largest value of k for which $2^k \le n$.
- *Idea*: Imagine we have an array of all the powers of two that we can represent in a machine word. Then msb(n) is the rank of n in that array!

The Problem

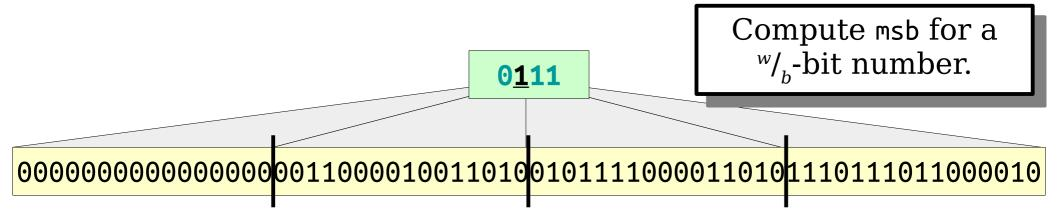
- We can compute the rank of a value in an array assuming that all the array entries fit into a single machine word.
- This isn't the case here:
 - *w* total powers of two to write out.
 - Total bits needed: $\Theta(w^2)$, way too big to fit into a word.
- *Question:* Can we still harness the benefits of this parallel rank operation?

	2^{0}	2^1	22	23	2^4	25	26	•••	2^{50}	2^{51}	2^{52}	2^{53}	2^{54}	255	2^{56}	257	258	•••	2^{61}	2^{62}	2^{63}	
--	---------	-------	----	----	-------	----	----	-----	----------	----------	----------	----------	----------	-----	----------	-----	-----	-----	----------	----------	----------	--

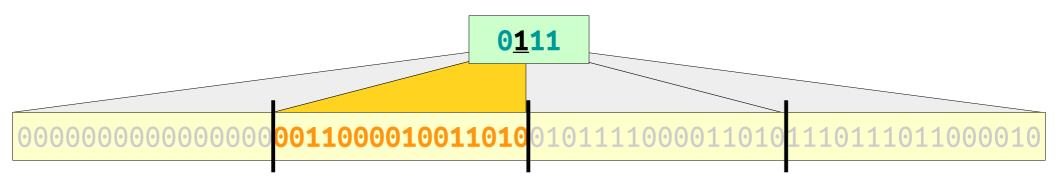
- Imagine we want to compute the most-significant bit of a *w*-bit integer.
 - In what follows, we'll pick w = 64, but this works for any w.
- We ultimately want to be finding the MSB of numbers with way fewer than *w* bits.
- *Idea*: Split w into some number of blocks of size b. Then,
 - find the index of the highest block with at least one 1 bit set, then
 - find the index of the highest bit within that block.



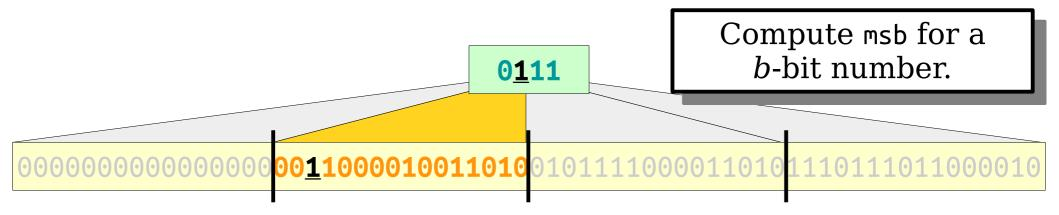
- Imagine we want to compute the most-significant bit of a *w*-bit integer.
 - In what follows, we'll pick w = 64, but this works for any w.
- We ultimately want to be finding the MSB of numbers with way fewer than *w* bits.
- *Idea*: Split w into some number of blocks of size b. Then,
 - find the index of the highest block with at least one 1 bit set, then
 - find the index of the highest bit within that block.



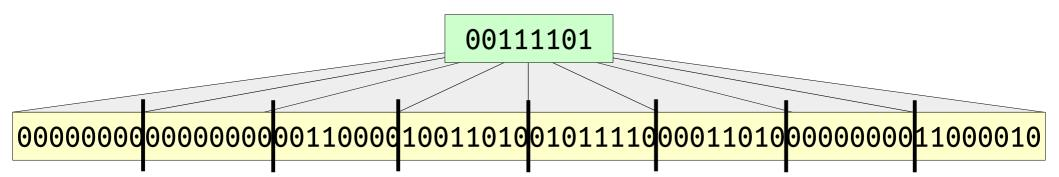
- Imagine we want to compute the most-significant bit of a *w*-bit integer.
 - In what follows, we'll pick w = 64, but this works for any w.
- We ultimately want to be finding the MSB of numbers with way fewer than *w* bits.
- *Idea*: Split w into some number of blocks of size b. Then,
 - find the index of the highest block with at least one 1 bit set, then
 - find the index of the highest bit within that block.



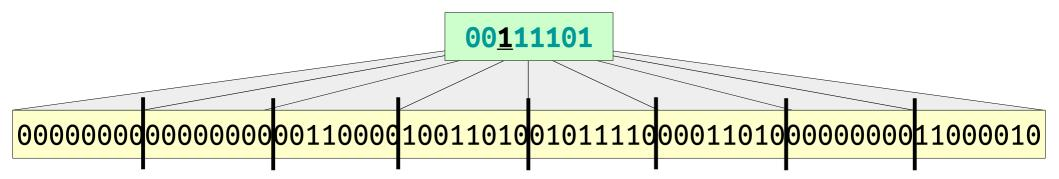
- Imagine we want to compute the most-significant bit of a *w*-bit integer.
 - In what follows, we'll pick w = 64, but this works for any w.
- We ultimately want to be finding the MSB of numbers with way fewer than *w* bits.
- *Idea*: Split w into some number of blocks of size b. Then,
 - find the index of the highest block with at least one 1 bit set, then
 - find the index of the highest bit within that block.



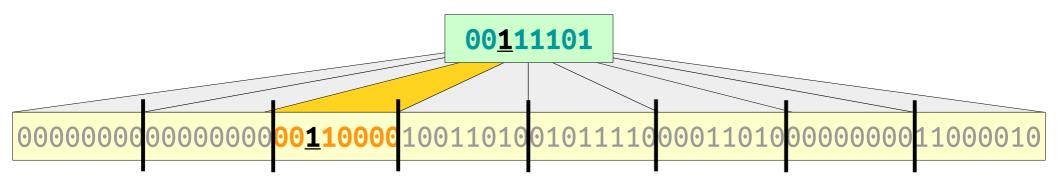
- We will compute the MSB for w-bit integers by solving MSB for b and $\frac{w}{b}$ -bit integers.
- What choice of b minimizes $\max\{b, \sqrt[w]{b}\}$?
- Answer: Pick $b = w^{1/2}$.
- So now we need to see how to
 - solve msb(n) for integers with $w^{1/2}$ bits, and
 - replace each block with a bit indicating whether that block contains a 1.



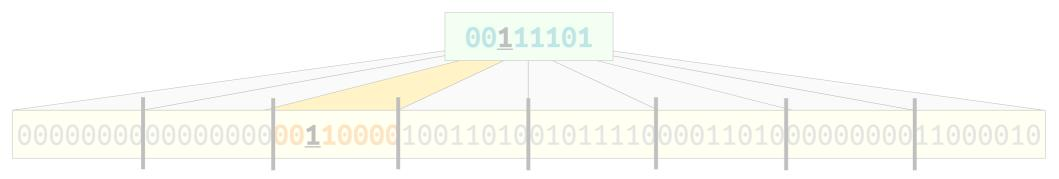
- We will compute the MSB for w-bit integers by solving MSB for b and $\frac{w}{b}$ -bit integers.
- What choice of b minimizes $\max\{b, \sqrt[w]{b}\}$?
- Answer: Pick $b = w^{1/2}$.
- So now we need to see how to
 - solve msb(n) for integers with $w^{1/2}$ bits, and
 - replace each block with a bit indicating whether that block contains a 1.



- We will compute the MSB for w-bit integers by solving MSB for b and $\frac{w}{b}$ -bit integers.
- What choice of b minimizes $\max\{b, \sqrt[w]{b}\}$?
- Answer: Pick $b = w^{1/2}$.
- So now we need to see how to
 - solve msb(n) for integers with $w^{1/2}$ bits, and
 - replace each block with a bit indicating whether that block contains a 1.



- We will compute the MSB for w-bit integers by solving MSB for b and $w/_b$ -bit integers.
- What choice of b minimizes $\max\{b, \sqrt[n]{b}\}$?
- Answer: Pick $b = w^{1/2}$.
- So now we need to see how to
 - solve msb(n) for integers with $w^{1/2}$ bits, and
 - replace each block with a bit indicating whether that block contains a 1.



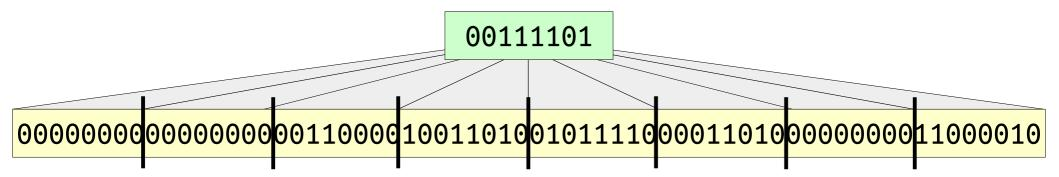
- *Recall:* We can compute msb(n) by counting how many powers of two are less than or equal to n.
- If our numbers have size $w^{1/2}$, there are $w^{1/2}$ powers of two to compare against.
- Each of those powers of two has $w^{1/2}$ bits, so all of those powers of two can be packed into a single machine word!
- *Idea*: Use our O(1)-time rank algorithm!

- If our numbers have size $w^{1/2}$, there are $w^{1/2}$ powers of two to compare against, each of which has $w^{1/2}$ bits.
- Our parallel comparison prepends an extra bit to each number to compare.

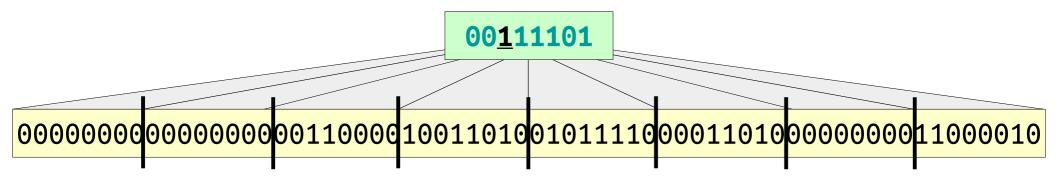
- If our numbers have size $w^{1/2}$, there are $w^{1/2}$ powers of two to compare against, each of which has $w^{1/2}$ bits.
- Our parallel comparison prepends an extra bit to each number to compare.
- That's barely just barely too many bits to fit into a machine word.

- *Claim:* This is an engineering problem at this point.
- *Option 1:* Split the powers of two into two different machine words and do two rank calculations.
- *Option 2:* Special-case the most-significant bit to reduce the number of bits to check.
- Either way, we find that the work done here is O(1) machine operations, with no dependency on the word size w!

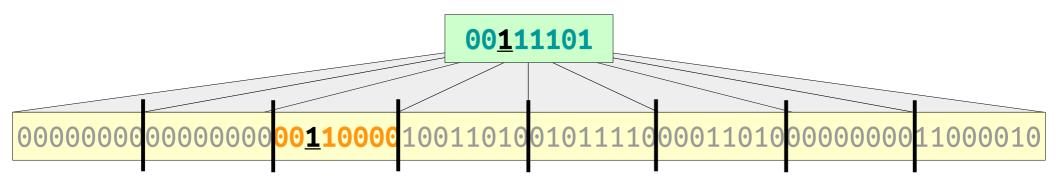
- We need to see how to
 - solve msb(n) for integers with $w^{1/2}$ bits, and
 - replace each block with a bit indicating whether that block contains a 1.



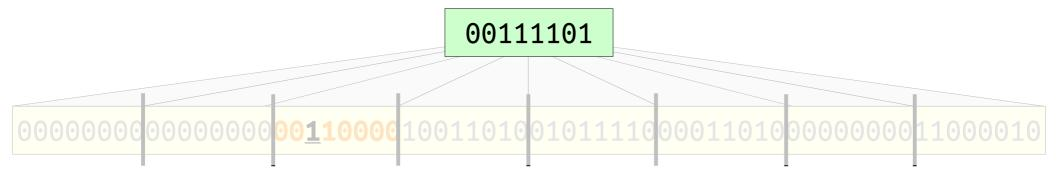
- We need to see how to
 - solve msb(n) for integers with $w^{1/2}$ bits, and
 - replace each block with a bit indicating whether that block contains a 1.



- We need to see how to
 - solve msb(n) for integers with $w^{1/2}$ bits, and
 - replace each block with a bit indicating whether that block contains a 1.



- We need to see how to
 - solve msb(n) for integers with $w^{1/2}$ bits, and
 - replace each block with a bit indicating whether that block contains a 1.

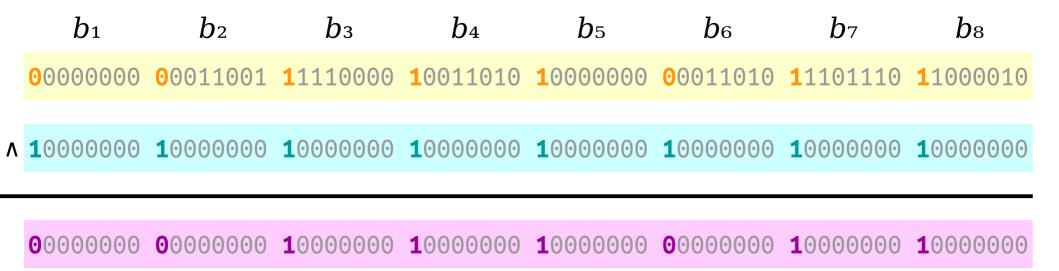


Identifying Active Blocks

Observation: A block contains a 1 bit if its first bit is 1 or its lower 7 bits contain a 1.

Identifying Active Blocks

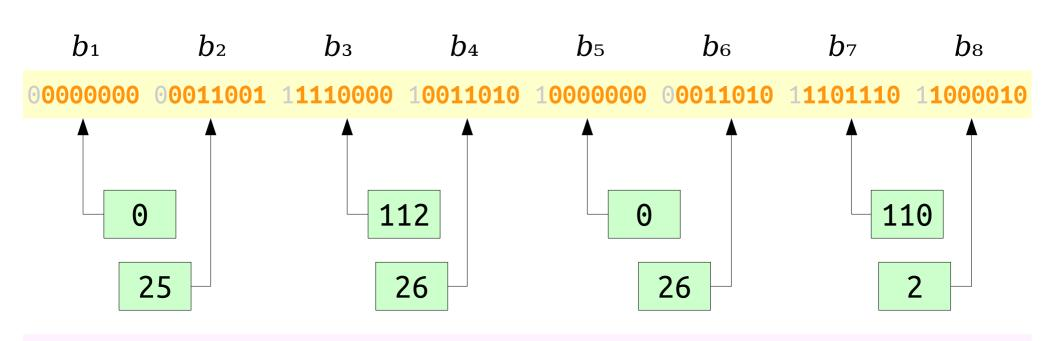
Observation: A block contains a 1 bit if its first bit is 1 or its lower 7 bits contain a 1.



00000000 **0**0000000 **1**0000000 **1**0000000 **1**0000000 **0**000000 **1**0000000 **1**0000000

High bit set?

High bit set?

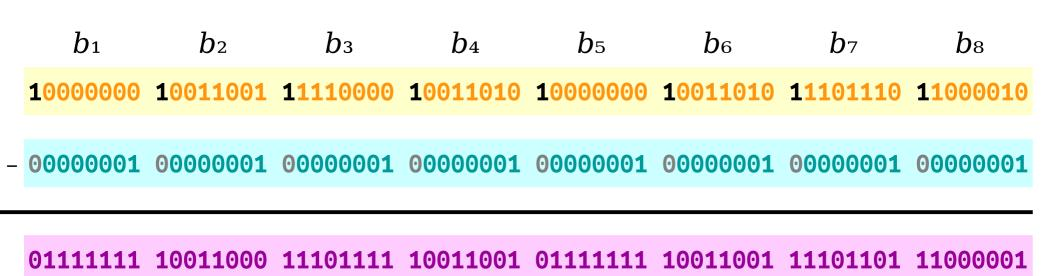


00000000 **0**0000000 **1**0000000 **1**0000000 **1**0000000 **0**000000 **1**0000000 **1**0000000

A number's lower 7 bits contain a 1 if and only if the numeric value of those bits is at least 1.

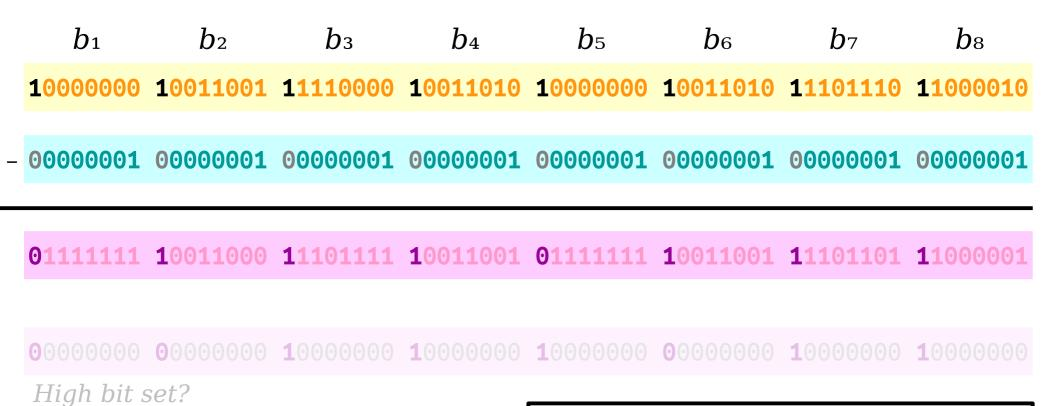
 b_1 b_2 b_3 b_4 b_5 b_6 b_7 b_8 00000000 00011001 11110000 10011010 10000000 00011010 11101110 11000010 100000001 100000001 100000001 100000001 100000001 100000001 100000001 100000001 100000001 100000001


High bit set?



 $\mathbf{0}$

High bit set?





a 1 bit if its first bit is 1 or

its lower 7 bits contain a 1.

00000000 **1**0000000 **1**0000000 **1**0000000 **0**0000000 **1**0000000 **1**0000000 **1**0000000 **1**0000000 **1**0000000

00000000 **0**0000000 **1**0000000 **1**00000000 **1**00000000 **0**00000000 **1**00000000

High bit set?

b_1	b_2	bз	b_4	b5	b_6	b_{7}	b8
00000000	00011001	11110000	10011010	10000000	00011010	11101110	11000010
00000000	1 0000000						
Any bits s	set?						
00000000	10000000	10000000	10000000	00000000	10000000	10000000	10000000
Low bits	set?						
00000000	00000000	10000000	10000000	10000000	00000000	10000000	10000000
High bit s	set?						

Observation: A block contains

a 1 bit if its first bit is 1 or

its lower 7 bits contain a 1.

- We now have a word holding flags telling us which blocks have a 1 bit set.
- We need to find the highest set flag.
- There are only $w^{1/2}$ flags. If we could compact them into $w^{1/2}$ adjacent bits, we could use our earlier algorithm to find the highest one set!

- *Idea*: Adapt the shifting technique we used to compute ranks.
- Instead of shifting the bits on top of one another, shift the bits next to one another:

a000000b000000c000000d0000000

d c b

a

- *Idea*: Adapt the shifting technique we used to compute ranks.
- Instead of shifting the bits on top of one another, shift the bits next to one another:

a000000b000000c00000d0000000

a000000b00000c00000d000000

+

Fundamental Primitive: Parallel Pack

Input: A machine word containing several "interesting" bits that are evenly spaced apart.

Output: A machine word with those "interesting" bits placed adjacent to one another at the low end of the word.

Procedure:

- 1. Perform a *parallel tile* with an appropriate multiplier to place all leading bits adjacent to one another.
- 2. Use a bitmask and bitshift to isolate those bits.

Putting It All Together

- Use a bitmask to identify all blocks whose high bit is set.
- Use a *parallel tile* and a *parallel compare* to identify all blocks with a 1 bit aside from the first.
- Use a parallel pack to pack those bits together.
- Use a *parallel rank* to determine the highest of those bits set, which gives the block index.
- Use a *parallel rank* to determine the highest bit set within that block.

The Finished Product

- I've posted a link to a working implementation of this algorithm for 64-bit integers on the course website.
- Feel free to check it out it's really magical seeing all the techniques come together!

What We Covered

- We can use bit-parallel tricks to
 - compare multiple values in parallel,
 - tile a number across a word,
 - sum up evenly-spaced bits in a word,
 - compute ranks in an array,
 - compact evenly-spaced bits in a word, and
 - all in O(1) machine word operations!
- Using these techniques, we can modify a B-tree to work strictly faster than a conventional BST, provided that we store tiny keys.
- Using these techniques, can we compute the most-significant bit of a machine word in time O(1), independent of the machine word size.
- And all of this flows from one source: word-level parallelism inside of the processor!

What's Next

- Can we build a data structure for integers that is *strictly better* than a binary search tree?
- The answer is *yes*, and it's called a *fusion tree*.
- Today's exploration provides the techniques we'll use to build the fusion tree. We just need a few more insights to get us there!

Next Time

Patricia Codes

• Compressing a small number of big integers into a small number of small integers.

Fusion Trees

Combining all these techniques together!